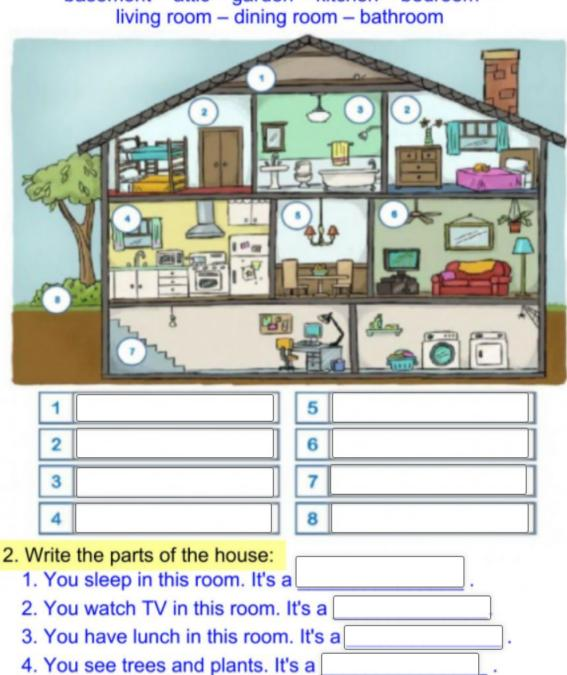
PARTS OF THE HOUSE

Let's remember the parts of the house: https://www.youtube.com/watch?v=R9intHqlzhc Online worksheet link: https://www.liveworksheets.com/ee93571eu

1. Write the parts of the house:

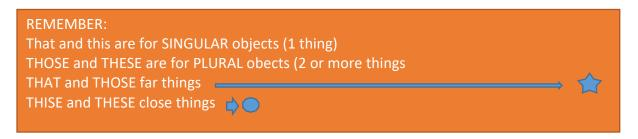
basement - attic - garden - kitchen - bedroom -



5. You have a shower in this room. It's a

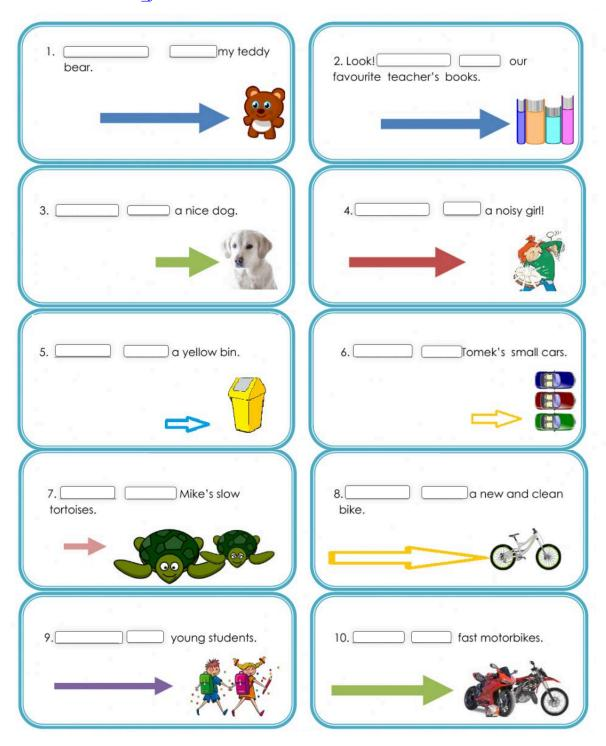
6. You cook in this room. It's a

2. Use THAT, THOSE, THIS, THESE and IS or ARE to complete the pictures




Online worksheet:

https://www.liveworksheets.com/worksheets/en/English_as_a_Second_Language_(ESL)/Demonstratives/Demonstratives_jf1143kd



3. Look at the example.

MY BEDROOM



This is my favourite room of the house. It's my bedroom. In my bedroom I have got lot of furniture. I have got a bed, a wardrobe, a bookshelf full of books, a bedside table, a blue rug, a white lamp, a clock on the wall and an alarm clock on the chiffonier.

In the wardrobe I have my favourite cloth: yellow trousers, blue jeans and three t-shirts.

Draw a picture of your favorite room in the house and describe it using the model.